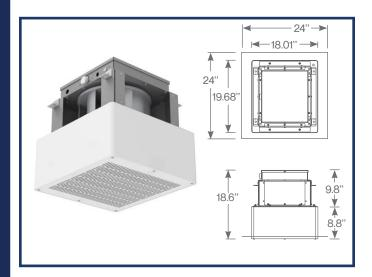
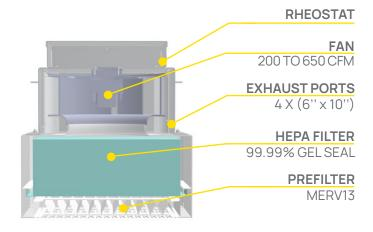
# **Q600C** P/N: Q600C

The Q600C is designed to fit in a 24" x 24" ceiling tile. It removes airborne micro-contaminants such as COVID-19. Typical applications include anterooms, isolation and exam rooms, waiting areas and procedure rooms. Once the air has passed through the 99.99% HEPA filter, it can either be recirculated into the room or exhausted to create negative pressure.



- Ceiling-mounted
- Electrical: 115V @ 60Hz / 1 PHASE
- Internal fuse:5A
- Weight: 55 lbs

- Room side replacable HEPA filter
- Material:
   Filter housing: Aluminium
   Anchoring: Stainless steel
- Antimicrobial paint: White: RAL 9003



#### **OPTIONS**

#### **WMR**

A wall mounted rheostat to control fan speed.

#### **KSH**

**KSH.A** - A wall mounted plate with key switch and hour meter that shows the hours of operation.

**KSH.B** - Option KSH.A with a button that switches from low/automatic to high speed (650 CFM) when necessary (bypasses the rheostat) and increases the number of ACH.

#### **RCP**

Wall mounted differential pressure gauge to show the appropriate time to change the HEPA filter.

# FMS\*

Allows the Q600C to be controlled by an air differential pressure monitor. The unit is designed to work with the speed set by the rheostat on the machine until the air pressure monitor senses a loss of negative pressure. At this point the monitor sets the Q600C to run at a higher speed (650 CFM) in order to compensate for the loss of negative pressure and increases the number of ACH.

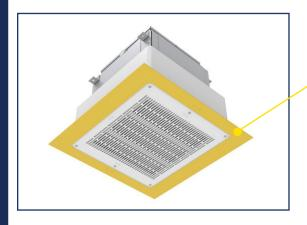
\*This option is only available with option KSH.B.

#### **ACCESSORY**

#### **A24**

Ceiling trim to cover 24" x 24"

# **ACCESSORIES**

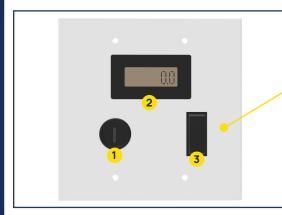


# A24: Ceiling trim to cover 24" x 24"

When space is not a factor, the A24 trim facilitates the installation of ceiling tiles by maintaining standard dimensions.

It also allows the blower motor to be lowered when space above the drop ceiling is limited.

Available with: HC, HC-F, HC-MINI, 600C, 350C



# KSH: Keylock switch with hour meter

Wall mounted plate with key switch 1 and hour meter 2 that shows the hours of operation. Can also be equipped with a button 3 that switches from low to high speed when necessary and increases the number of ACH.



# FMS: Differential pressure monitor

Monitor with audible and visual alarm, sets the equipment to run at a higher speed when a loss of negative pressure is detected. As soon as the negative pressure is regained, the unit automatically switches back to low speed.